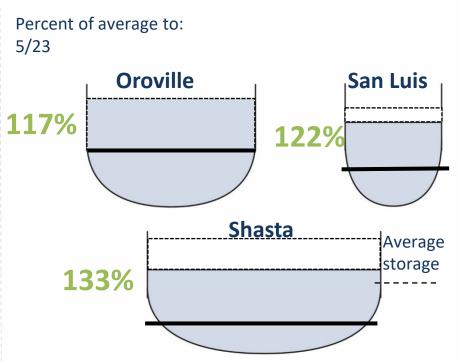
May 23, 2023






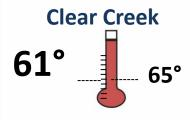


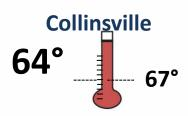




## In degrees Fahrenheit







## **Clifton Court Forebay**

Flow (cfs) | % of 20 yr flow average

Salinity (µS/cm) | (ppm)

Sacramento River @Freeport

**45,210** cfs | 215% **101** μS/cm | 74.74 ppm

San Joaquin River @Vernalis

**26,810** cfs | **430% 88** μS/cm | 56.41ppm

Combined CVP+SWP Diversion

6,770 cfs | 190%

N/A μS/cm | - ppm

<sup>&</sup>lt;sup>1</sup> https://go.usa.gov/xQsUc <sup>3</sup> https://go.usa.gov/xURFU <sup>5</sup> https://go.usa.gov/xQsU2